

## AT THE VOGELSANG 'INTER-**NATIONAL PLACE'**

The Eifel National Park Centre is located in a highly unusual place. From 1934, the National Socialists established the 'Ordensburg Vogelsang' estate here. Following World War II, the territory was first a British and then a Belgian military training area. Today it is an international meeting place and education centre, which stands for tolerance, open-mindedness and a respectful approach to nature. At the heart of the site - the Forum Vogelsang IP you can learn about the region, enjoy a snack in the café, and visit two exhibitions: the interactive 'Dreams of the wilderness' exhibition, and the Nazi documentation of the history of the site.



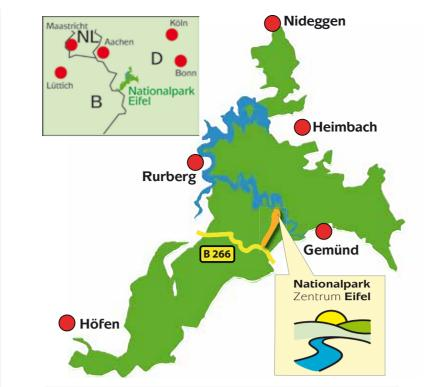
#### IN THE EIFEL NATIONAL PARK

The National Park Centre offers panoramic views over the Urftsee reservoir in the heart of the Eifel National Park.

Woods, water, wilderness - this is the motto of the first National Park in the state of North Rhine-Westphalia. Near-natural beech and oak forests, brooks, rivers and areas of open grassland provide for a varied view into and beyond the immediate landscape. A hiking or cycling tour is always an attractive option in combination with a visit to the exhibition.

Board and lodgings are offered by certified National Park hosts: www.nationalpark-gastgeber.eu





#### **GETTING HERE**

By public transport

Take National Park bus no. SB 82 from Kall railway station or bus no. SB 63 from Aachen via Einruhr (bus stop 'Vogelsang IP Forum') www.vrsinfo.de, www.avv.de

#### By car/coach

Take the main B 266 road to the address 'Vogelsang 70, 53937 Schleiden'. There is a charge (€ 4) for parking in the visitors' car park after the first 30 minutes.

#### On foot and by bike

The National Park Centre is on various hiking and cycling routes and is thus ideal as a stopping-off point on your tour.

Coordinates: N 50°35′10.6″, O 6°26′52.1″

#### **OPENING HOURS**

Daily from 10 a.m. to 5 p.m. (Till 2 p.m. on Christmas Eve and New Year's Eve)

#### **ENTRANCE FEES**

8 € | reduced 4 € Entry Family ticket 18 €

Combination ticket 12 € | reduced 6 €

(Entry to both exhibitions - 'Dreams of the wilderness' and the 'Nazi documentation')

Free entry for children up to age 6 and birthday girls and boys (0 to 100+ years old)

Holders of a 'GuestCard' are entitled to a 10 % discount on the entrance charge:



Further information: www.nationalparkzentrum-eifel.de

Animals may not be taken into the exhibition. There are facilities on site where you can leave

There is no charge for entry to the visitor centre in front of the exhibition. Here you will find all sorts of fascinating information on the Eifel, short films, and an interactive model of the National Park.



www.nationalparkzentrum-eifel.de info@nationalparkzentrum-eifel.de Booking fax: +49 2444 91579-29 Booking phone: +49 2444 91579-11 Administration fax: +49 2444 91574-28 Administration phone: +49 2444 91574-0





language. languages, including German sign providing information in several Media guides can be borrowed,

and Braille versions (all in German simplified language, raised type French and Dutch. There are also is explained in German, English, The main content of the exhibition

systems available. both tactile and auditory guiding is on offer throughout. There are and pushchairs. Plenty of seating freely accessible for wheel chairs including the sanitary facilities, is The entire exhibition area,

S

<u>S</u>

exhibition. Dreams of the wilderness' experience the fully accessible You can use all of your senses to

available on request Further information and prices

- birthday parties
- Morkshops for school classes
  - For school classes
  - fully accessible
- Bengael agis nemiəə ni -
- in English, French, Dutch
  - at different times

discovery tours

## Groups reserving in advance can

.m.q 2 ll a.m. and

bnplic holidays in

Saturday, Sunday, Monday to Friday

.m.q 2

90 minutes, 2 € plus entrance fee) the exhibition (takes approximate Guided discovery tour through

Daily, no booking needed





Vogelsang site? The nocturnal sky or a walk around the historic a guided tour in the National Park, to the former village of Wollseifen, with a horse-drawn carriage ride Tip: Why not combine your visit

#### www.nationalparkzentrum-eifel.de

dates on the website: find the latest information and complement the tours. You will Various events are on offer to

rience, to marvel at, and to grasp. decide, there are all sorts to expediscovery tour. Whatever you floor on your own, or join a guided You can explore the exhibition

> expipition is open every day. The 'Dreams of the wilderness'

刀

new approach to nature. and marvel. Be inspired to take a of nature, pause for a moment await you. Experience the dynamics tascinating changes of perspective All sorts of surprising effects and

value of biological diversity. national park philosophy, and the international 'Let nature be nature' features of the National Park, the Line exhibition explains the special

multi-lingual tour of discovery. young and old in a fully accessible, fascinating interactive displays for The wilderness': 2,000 m<sup>2</sup> of interactive exhibition, 'Dreams of Here you will find our extensive

**CENTRE** TO THE EIFEL NATIONAL PARK





#### **Global diversity**

The protection of habitats and species concerns us all. Biological diversity is under threat worldwide. The reasons for this are many and know no boundaries. Protection areas such as the Eifel National Park help maintain biological diversity.

How is the Eifel National Park intertwined with the world around? What poses the threat to biological diversity? What can we do to protect nature?

Take action yourself to protect nature!

WILDNIS

Dreams of the wilderness

#### **Humans and nature**

Risking a step into the wild – quite a challenge. On the one hand, we long for untouched nature; on the other, we are afraid of wild animals and the forces of nature. We are part of nature we should treat it with respect, and deal with it responsibly.

> What is your view on the intrinsic value of nature? What do you associate with the word 'wilderness'? What does the Eifel National Park mean to you?

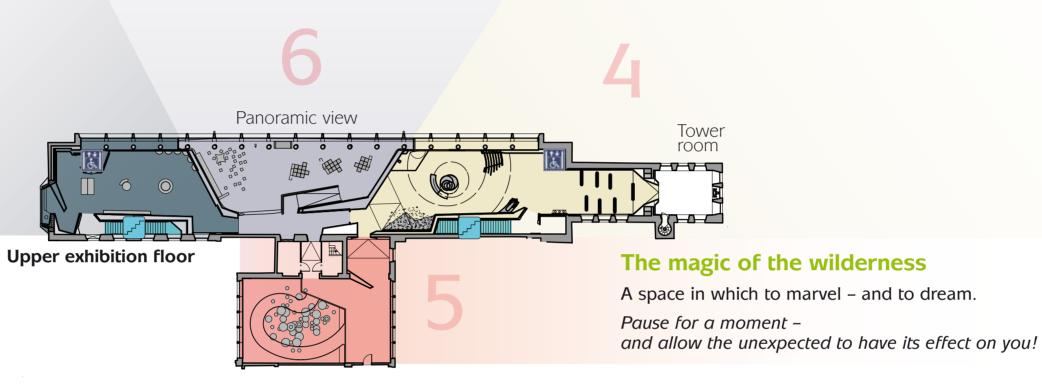
Please take a seat and look both outwards and within

#### Life cycles

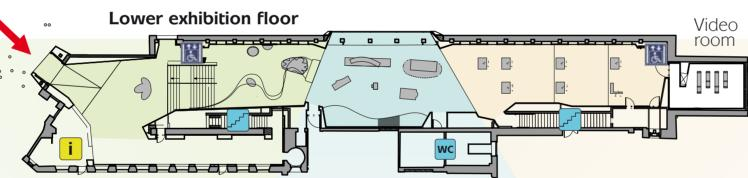
In the natural cycle, every end is also a beginning. The death of one thing is the basis of existence for another. Seasons, life cycles and feeding relationships determine the lives of inhabitants of the National Park.

Who will prevail in the long term? What strategy secures survival? How do the species interact?

Take the chance to observe natural processes over the course of time!



**Entrance and exit** 



#### Tomorrow's primary forests

Central European beech forests are globally unique! Their main area is in Germany. In the Eifel National Park, the forest is no longer exploited for commercial purposes. It can thus develop slowly and undisturbed into the 'virgin forests of tomorrow', offering a habitat to all sorts of different species.

How many species live in the (virgin) beech forest? Where exactly are they? How do they share their habitat?

Let the exhibition lead you from root to crown, deep into the hidden diversity of the forest!

#### Water worlds

Spring, brook or reservoir: water is a key element in the Eifel National Park. Dynamic biospheres line the river from source to confluence. They offer a retreat, a hunting ground and a nursery to many different species.

Who occupies the water? Why do some species live along bodies of water? Who built the dams?

Take the plunge and find out more!

### **Sharp senses**

Animals have remarkable sensory functions. They use compound eyes with thousands of photoreceptors, the finest of antennae, and GPS-free navigation to secure their survival and reproduction.

> Who sees a long way clearly? Who hears the quiet sounds? Who can judge the temperature?

> > Put your own senses to the test!

# WILDNIS

Dreams of the wilderness

just beeing there getting involved enjoying

pondering

adoting respecting

#### **IMPRINT**

#### **Publisher**

Wald und Holz NRW Nationalparkforstamt Eifel Urftseestraße 34 53937 Schleiden-Gemünd, Germany Telephone: +49 2444 9510-0 Fax: +49 2444 9510-85 Email: info@nationalpark-eifel.de www.nationalpark-eifel.de

#### Person responsible according to German press law (v.i.S.d.P.)

Michael Lammertz

Head of Department for Communication and Experiencing Nature

Dr. Kerstin Oerter, Eva Flinkerbusch, Christian Günther, Nicole Maroscheck. Barbara Kunz

#### Layout

Eva Flinkerbusch, Christian Günther **Production** 

XPrint Medienproduktion printed on 100 % recycled paper (Blue Angel ecolabel) and print CO, compensated

#### **Image credits**

Carl Pauly, Guido Priske, Sandra Kirch, Nicole Maroscheck

Published: February 2017

Ministerium für Klimaschutz, Umwelt, Landwirtschaft, Natur und Verbraucherschutz des Landes Nordrhein-Westfalen



Landesbetrieb Wald und Holz Nordrhein-Westfalen





↑ RECYCLED

Papier aus
Recyclingmaterial
FSC
www.bc.org
FSC\* C113004

Print kompensiert